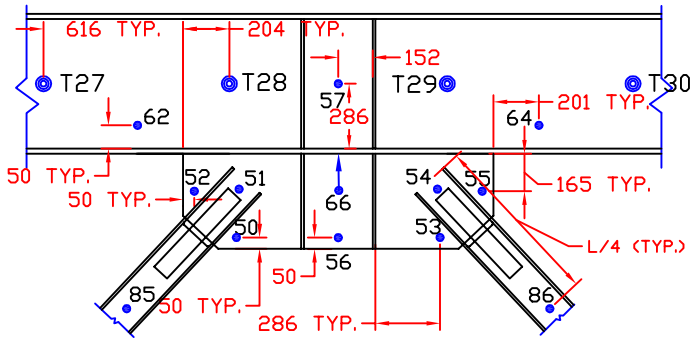

UPPER BEAM MIDDLE GUSSET PLATE

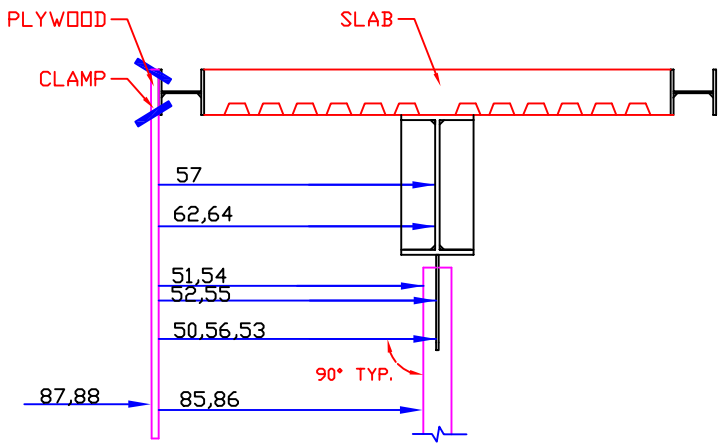

SECTION A–A

NOTE: BOARD TO GO ON OPPOSITE SIDE OF POTENTIOMETER'S

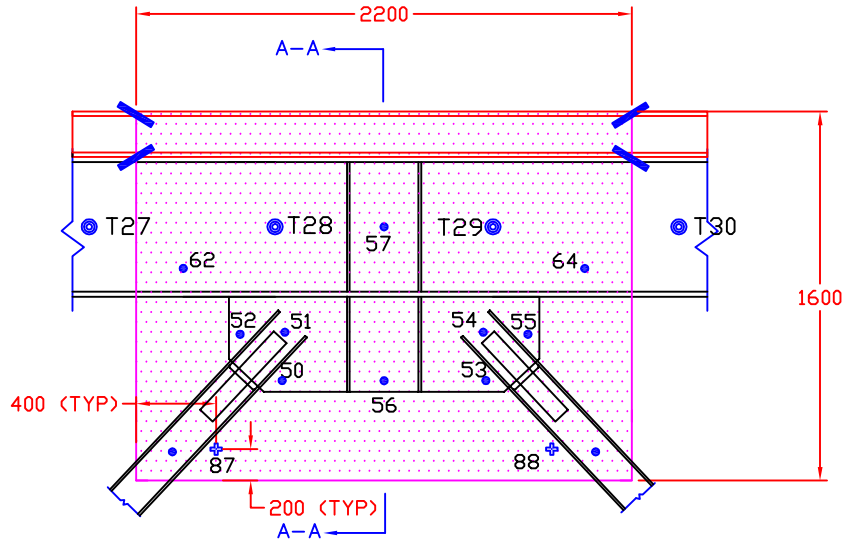

NOTE: ALL STRING POTS SHOULD BE ORIENTED SUCH THAT THEY ARE PERPENDICULAR TO THE POINT OF MEASUREMENT

TCBF2–2 – TOMORROW'S CONCENTRIC BRACED FRAME	
NEES/SG NCREE BRACED FRAME TEST	
DRAWN BY: EJL DESIGNED BY: EJL, PCH CHECKED BY: N/A DATE: MARCH 19, 2009 CONTACT: CROEDER@U.WASHINGTON.EDU	DWG: IN-6